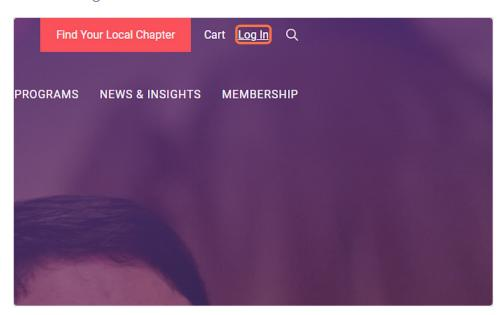
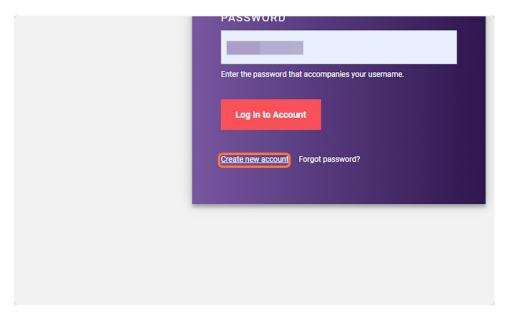
How to create an HBA account

Last Modified on 24/08/2023 8:53 am EDT

- 1. Go the HBA website (www.hbanet.org)
- 2. Click on Log In



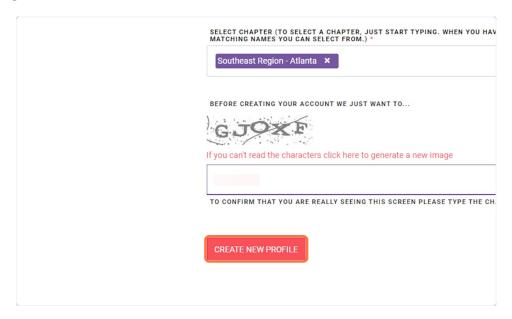
3. Click on Create new account



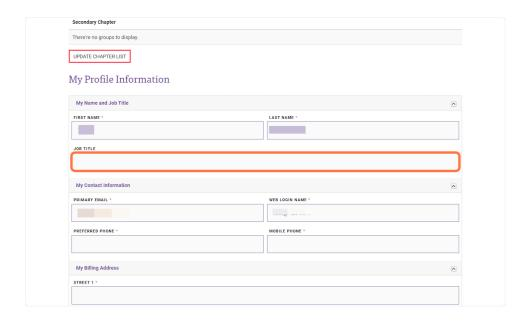
4. Complete the required fields



5. Click on Create New Profile



6. You will then be directed to a new page where you can fill in the other required fields



7. When complete, click "Save Changes to Profile"

